# Control Keypad for HE04M/HS04M 4x4 Matrix Switcher

# ITEM NO.: RC04 Control Keypad for HE04M/HS04M 4x4 Matrix Switcher

#### **Features:**

- RC04 special design to control for HE04M/HS04M Matrix Switcher.
- Use CAT5e cable to connect RC04T transmitter and RC04R receiver, max distance up to 300M.
- No external power required. Power from HE04M / HS04M power adaptor.
- It also could be use RS232 to control HE04M / HS04M via a remote PC.

### **Installation:**



# **Example Operation:**

RC04 is used to control switching HE04M, HS04M, It could be setting output 1 switch to input 4. Press RC04T OUTPUT 1 (OUTPUT Row 1, all LED will flash), then press RC04T INPUT 4, the corresponding OUTPUT 1 / INPUT 4 LED will on indicates successful switching.

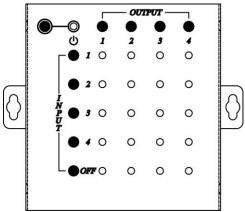
## **Package includes:**

RC04T transmitter x 1
RC04R receiver x 1
DC PLUG to DC PLUG power cable x1
RS232 male to female cable x 1

Caution: to avoid any damage, RC04 link cable is not able to connect any Ethernet or PoE network with outside plant routing.

## **Panel View:**

#### **RC04T Transmitter:**



#### RC04T LED Indication:

Power Blue LED ON: HE04M power on

RED LED ON: HE04M Stand by

RED FLASH: HE04M linking abnormal

OUTPUT 1 , 2 , 3 , 4 BLUE LED ON: Output Channel Selection

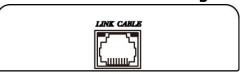
INPUT 1, 2, 3, 4, OFF BLUE LED ON: Input Channel Selection ( WOFF: turn off)

### **RC04T Button Function:**

Power POWER on/Standby OUTPUT 1 | 2 | 3 | 4 Output Selection: 1 | 2 | 3 | 4

INPUT 1 | 2 | 3 | 4 | OFF Input Selection: 1 | 2 | 3 | 4 | OFF ( **※ OFF: turn off** )

### RC04T Rear RJ45 linking LED Indication:



GREEN LED ON RC04 Link normal GREEN LED OFF RC04 Unlink

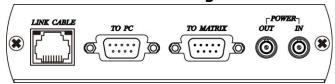
## **RC04R** Front LED Indication:



Power Green LED on: Power

Tx RED LED FLASH: RS232 emit signal Rx BLUE LED FLASH: RS232 received signal

### RC04R Rear RJ45 Linking Indication:



GREEN LED ON RC04 Link normal GREEN LED OFF RC04 Unlink

## **RJ45 PIN DEFINE:**

	RJ45 JACK		
	PIN	Color	Function
1 2 3 4 5 6 7 8 W-0 0 W-0 BL W-BL G W-BR BR JACK POSITION	1	W-O	12V
	2	0	12V
	3	W-G	GND
	4	BL	DA_IO1+
	5	W-BL	DA_IO1-
	6	G	GND
	7	W-BR	DA_IO2+
	8	BR	DA_IO2-

# **SPECIFICATION:**

ITEM NO	RC04T	RC04R	
Transmission Interface	RJ45 x 1		
Input/Output Interface	X	DB9 x 2 (male/female)	
Lock DC Jack	X	DC0124M-AHPB0AC04 x 2	
Transmission Distance	300M (Max)		
Power Consumption	70mA		
Power Supply	X (power from HE04M/HS04M power adapter 12V 4.2A)		
Temperature	Operation: 0 to 55°C, Storage: -20 to 85°C, Humidity: up to 95%		
Dimension W x H x D mm	112.5 x 96.5 x 25.2	125 x 67 x 30	
Weight g	270	210	



Rev. A